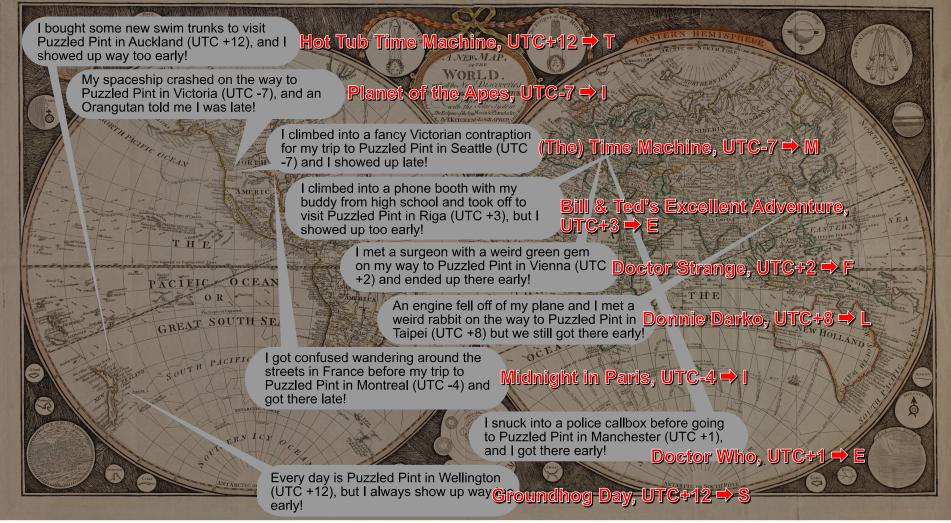


For the 10th anniversary of Puzzled Pint we thought it would be great to take the time to go visit all the new cities that have joined since Puzzled Pint's humble *beginnings*. The only problem is that there are so many cities now, we couldn't figure out how to make it to all of them at once. The only answer was to manipulate time itself! So we put our best people on figuring out how best to travel through time to make it to all the events.

We screened a bunch of famous time machines, but some of them must not have been calibrated quite right cause we had a hard time showing up on time!



"Time Flies"



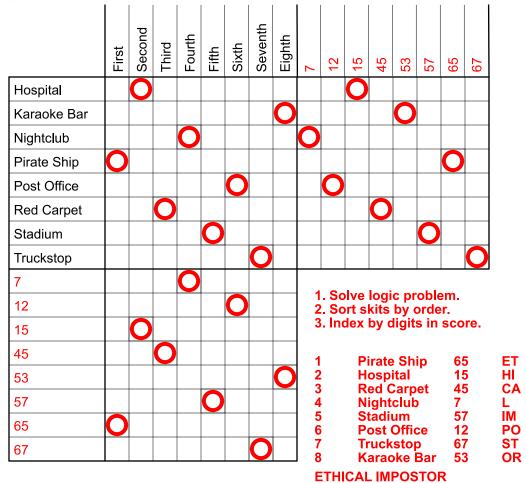
Tears of a Clown

© 2020 CC BY-NC-SA Intl. 4.0 by Ana Roeszler (Portland, OR)

It's Puzzled Pint's second birthday at the Funhouse Lounge! Remember how we had to cut the night short because of the improv show at 8:30? Let's stick around and watch it this time.

There were eight improv skits, each with a different setting suggested by the audience. The performances were scored by a panel of judges. Use the clues below to figure out the skit setting, order, and scores. Once you have completed this task, split the scores to discover what I feel like when I'm trying a new act on stage.

- 1. The Red Carpet skit (which scored 30 points higher than the Hospital skit) happened prior to and scored lower than the Stadium skit.
- 2. The Truckstop skit scored two points higher than the Pirate Ship skit.
- 3. The second skit (which didn't feature a Nightclub) scored just 15 points.
- 4. The fifth skit scored ten points lower than the highest scoring skit (which was the seventh skit of the evening).
- 5. The lowest scoring skit scored just seven points. The lowest scoring skit occurred two slots before the Post Office skit.
- 6. The last skit of the evening took place in a Karaoke Bar, and scored four points lower than the Stadium skit.
- 7. The sixth skit of the night scored three points lower than the Hospital skit.
- 8. The Red Carpet skit occurred two slots after and scored 20 points lower than the Pirate ship skit.
- 9. The Truckstop skit scored 60 points higher than the fourth skit of the evening.
- 10. The highest scoring skit scored 67 points.





from clue #2

fashion

- A near homophone of the six-sided

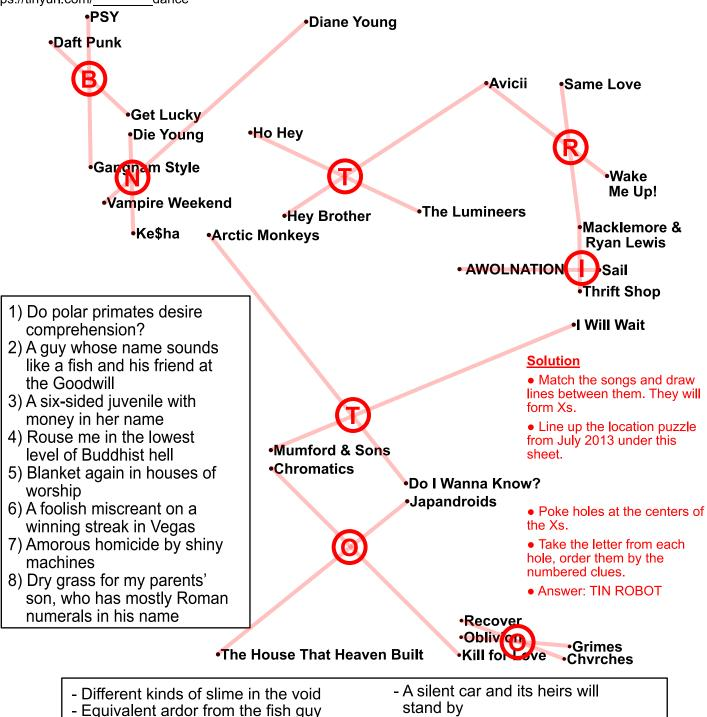
song, sung by the undead on Sat & Sun

History of Dance

(page 1 of 2)

© 2020 CC BY-NC-SA Intl. 4.0 by Bernard Sanders (Portland, OR)

Our time-traveling leotard has sent us back to July 2013 and landed us right on top of the location puzzle from that month! We don't need to solve it, but if we figure out who played which songs from that era, we'll know exactly where to dig to find the style in which we need to dance to travel back to the present. Optionally, you can put the answer into this URL: https://tinyurl.com/ dance

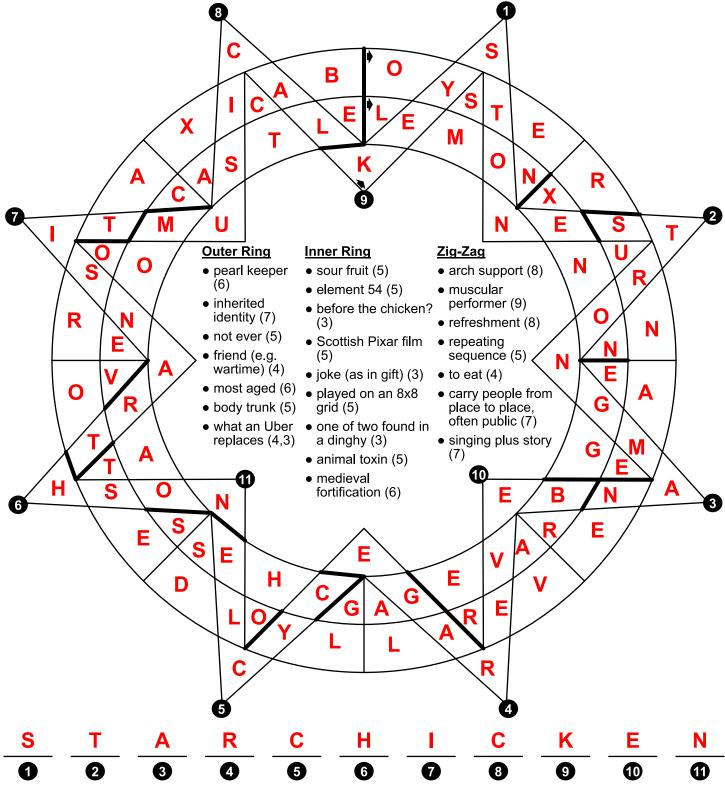


- Robots from a home on Honshu constructed by angels
 - Those who enlighten putting a garden tool to dry grass
- The start of a Hitchcock film in mob A missing country moved by wind



I piloted my time machine to what I thought was home, but found myself in a post-apocalyptic landscape. The people described how they survived a great plague by keeping their minds sharp with puzzles. They showed me an illustration from their sacred book (depicted below), challenging me to identify the name of their deity.

Starting at each arrow, fill in the two rings (inner and outer) and the zigzag using the provided clues. Words do not overlap and will vary in length. Once you've filled letters into the illustration, copy the letters at the numbered points down below.





Nations of the World

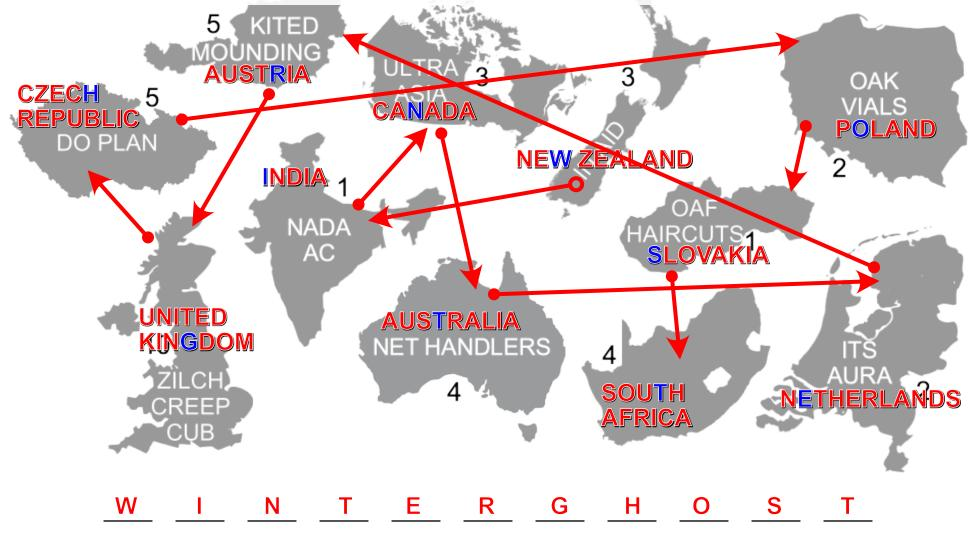
© 2020 CC BY-NC-SA Intl. 4.0 by Matt Cleinman (Portland, OR)

1. The shapes are all countries that hosted Puzzled Pint on the 8th anniversary. (As of July 2020, all still host Puzzled Pint.)

2. The ten sets of nonsense letters can be anagrammed into ten of the countries (hinted by "mixed up" in the flavortext) the but different ones than each shape. ALE and figure out which countries had Puzzled Pint!

3. Chain together the countries. Use the anagrammed country to connect each outlned country to each other. (South Africa has no anagram on it, as it is the final country.)

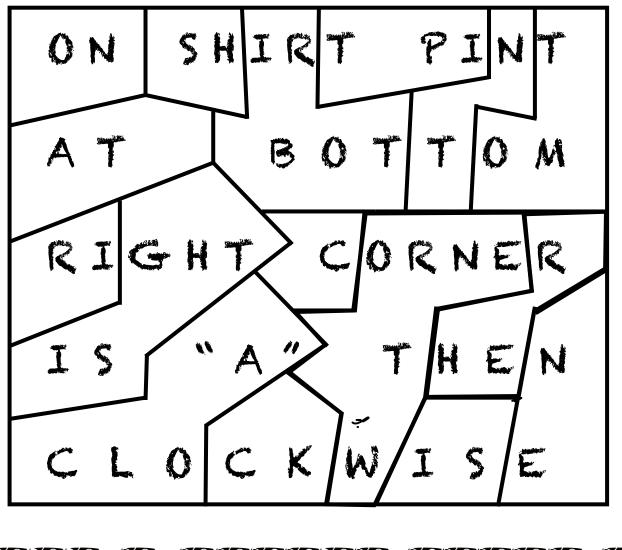
4. Use the number next to each outlined country to index into the country's name. Order these letters by the chain in the prior step to get the answer.





Meta - Present Day

© 2020 CC BY-NC-SA Intl. 4.0 by Jennifer Dumont (Portland, OR)





Hold a puzzle, raise a pint, and give a cheer

































"Pintcode"









χ°. Σ









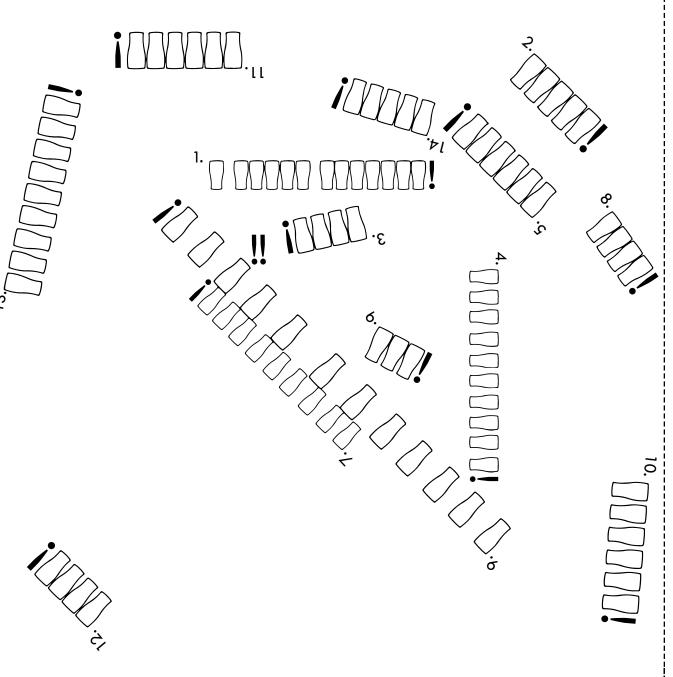






Exclamation Pints

Puzzled Pint is turning 10 and I'm so excited I can't stop shouting! I'm amazed that the event has spread from just Portland to over 80 cities throughout the world!! And I am grateful to the hundreds of volunteers who serve as Game Control to make it all happen!!!



It's about puzzles!! Solve the following:

1. What Cinderella left behind (157) A GLASS SLIPP	ER
2. Collection of maps in a book (5) ATL	AS
3. What bees do (4) BU	ZZ
4. Bake sale, silent auction, or telethon (10) FUNDRAIS	ER
5. Very, very tall and large people (6) GIAN	TS
6. Second Imperial Chinese dynasty (3)	AN
7. Reheated food from yesterday's dinner (9) LEFTOVE	RS
8 warm (tepid) (4) 🛛 🛛 🗠	KE
9.You shuffle, cut, and deal them (7 5) PLAYING CAR	DS
10. Having the tendency to be nosy or prying (6) ^{SNOO}	PY
11. Large striped felines (6) TIGE	RS
12. Broadway award or word meaning posh (4)	NY
13. Famous music festival of 1969 (9) WOODSTO	СК
14. Like tree trunks but not flower stems (5) woo	DY

It's about beer!! Fill the pint glasses with your answers.

It's about friends!! Cut out the square, then connect the three famous pairs of friends: use a straightedge to carefully draw a line between the dots of their exclamation points. Then, starting with the longest line and ending with the shortest, mountain-fold along each line you've drawn (i.e. the pints should end up on the outside). Finally, make two more folds, such that each lone individual gets joined up with a team. HAN and LUKE, BUZZ and WOODY, SNOOPY and WOODSTOCK

It's about done!! Separate the two layers slightly by sliding a finger between them, and squeeze the sides gently. Hold the object so that you're looking at the side with the double exclamation points.

Follow the exclamatory instructions that you have written there.

RAISE A GLASS TO GC

Andrea Blumberg (Portland, OR) © 2020 CC BY-NC-SA Intl. 4.0